EUROSWIM

SWIMMING POOL CENTRIFUGAL ELECTRIC PUMPS



TECHNICAL DATA

Operating range: up to 42 m³/h with head of up to 22 metres.

Pumped liquid: clean water, or slightly contaminated water with suspended solid debris, or long fibres; highly aggressive water with high percentage of chlorine/bromine and PHMB (Polyhexamethylene biquanide), or chlorine electrolysis treated water.

PH Range: 6,5-8,4.

Pumped liquid temperature range: up to 60 °C. Maximum ambient temperature: 50 °C. Maximum operating pressure: 2.5 bar.

Nominal working pressure: 0,8 - 1,2 Bar (ideally 1 Bar).

Installation: fixed or portable, horizontal position.

Special executions on requests: alternative frequencies and voltages. **Connectors on request:** 2"/50 - 63 (two connectors+0-ring - see

"Accessories") kit.

Standard of reference: IEC - 60364.

Protection class of the motor and the terminal box: IP55.

Protection class at the terminal board: IP 55.

Insulation class: F

Standard voltage: single-phase 220/240 V - 50 Hz. three-phase 230/400 V - 50 Hz

APPLICATIONS

High performance self-priming centrifugal electric pumps with built-in high capacity prefilter. Motor completely isolated from the water. Extremely quiet and highly reliable, developed for water circulation and filtration in domestic and residential swimming pools. Also suitable for specific applications requiring handling of aggressive liquids in the fishing, agricultural, and industrial sectors.

CONSTRUCTION FEATURES OF THE PUMP

Fibreglass reinforced technopolymer pump body. Transparent antioxidant polycarbonate prefilter cover ensuring constant visibility over the long period. Nylon strainer. Fibreglass reinforced technopolymer impeller designed to ensure total cover and insulation of the motor shaft from the pumped liquid. Reinforced technopolymer diffuser. Carbon / alumina / NBR / AISI 316 mechanical seal. NBR pump body 0-ring, AISI 316 stainless steel reinforcement ring nuts and screws. Butterfly filling and drain plugs that can be removed and refitted without tools.

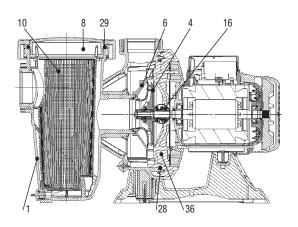
CONSTRUCTION FEATURES OF THE MOTOR

Continuous service 2-pole asynchronous motor (S1) with a wide power range, from 0,5 HP to 3 HP, both single and three phase (see technical specifications). Die cast aluminium motor casing with cataphoresis paint coating to avoid oxidation also in aggressive environments. Support base supplied with rubber feet to reduce vibrations. Single phase version with built-in thermal and current protection, and permanent split capacitor (PSC) inside the terminal box for all versions.

MATERIALS

N.	PARTS*	MATERIALS
1	PUMP BODY	REINFORCED TECHNOPOLYMER
4	IMPELLER	REINFORCED TECHNOPOLYMER
6	DIFFUSER	REINFORCED TECHNOPOLYMER
8	STRAINER COVER	POLYCARBONATE
10	STRAINER	TECHNOPOLYMER
16	MECHANICAL SEAL	CARBON/ALUMINA/NBR/AISI316
28	O-RING	NBR
29	O-RING	NBR
36	SEAL HOLDING DISC	REINFORCED, STABILISED TECHNOPOLYMER

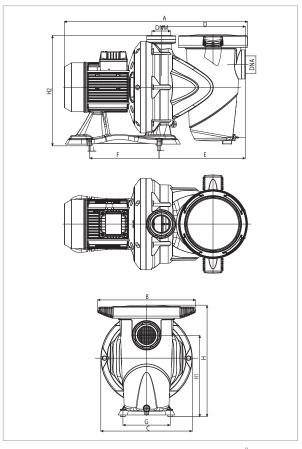
^{*} In contact with the liquid



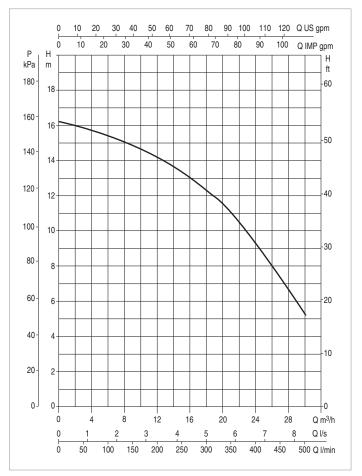


EUROSWIM 150 - SWIMMING POOL CENTRIFUGAL ELECTRIC PUMPS

Pumped liquid temperature range: up to 60 $^{\circ}\text{C}$ - Maximum ambient temperature: +50 $^{\circ}\text{C}$



The performance curves are based on kinematic viscosity values = 1 mm 2 /s and density equal to 1000 kg/m 3 . Curve tolerance according to ISO 9906.



MODEL	Q= m³/h	0	3	6	9	12	18	21	24	30	36	42
	Q=I/min	0	50	100	150	200	300	350	400	500	600	700
EUROSWIM 150 M-T	H (m)	16,2	15,9	15,4	14,9	14,2	12,4	11,1	9,3	5,3		

MODEL	POWER INPUT	P1 MAX	P2 N0	MINAL	In	CAPA	NOISE	
MODEL	50 Hz	W	kW	HP	A	μF	Vc	LEVEL MAX db (A)
EUROSWIM 150 M	1 x 220-240 V ~	1600	1,1	1,5	7	31,5	450	66
EUROSWIM 150 T	3 x 230-400 V ~	1500	1,1	1,5	6.5 / 3.7	-	-	66

MODEL	۸	D	C	n	Е	Е	C	ш	H1	H2			L DNA	DNM	PACKING DIMENSIONS			GROSS WEIGHT	Q.TY
WIODEL	А	D	U	ט	_	Г	G	П	пі	П	'	_	DINA	DININI	L/A	L/B	Н	kg	PALLET
EUROSWIM 150 M	574	250	290	267	274	220	150	387	258	350	11	6,5	2"	2"	720	350	430	22	6
EUROSWIM 150 T	574	250	290	267	274	220	150	387	258	350	11	6,5	2"	2"	720	350	430	22	6

